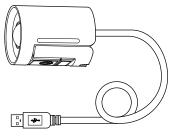
## **Yealink**

# **USB** Camera

**UVC30 Room** 



English | 简体中文

Quick Start Guide(V1.2)

### Package Contents



0







UVC30 Room

Camera Lens Privacy Cover

Mounting Bracket and Accessories

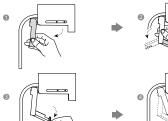
Screwdriver UVC30 Room Quick Start Guide

We recommend that you use the accessories provided or approved by Yealink. The use of unapproved third-party accessories may result in poor performance.

### **UVC30 Room Installation**

#### . Mount on top of a TV

Choose the following installation method when the thickness of the TV is between 1mm and 50mm.



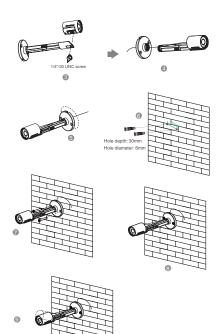
Mount on a Wall





Adjust the bracket length according

Adjust the bracket length according to the TV thickness.

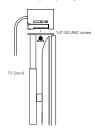


Adjust the camera angle.

2

#### . Mount onto a TV Stand or a Tripod

You need to purchase a TV stand or a tripod separately.



#### **LED Indicator Instructions**

LED indicators on the UVC30 Room:

LED Status	Description
Off	The UVC30 Room is not properly connected to the mini-PC or the UVC30 Room is inactive.
Flashing green	There is an incoming call in the Skype for Business/Teams meeting.
Solid green	The UVC30 Room is active.
Flashing orange	The UVC30 Room is upgrading firmware.
Flashing red	The UVC30 Room is in recovery mode and the firmware has not been upgraded.

#### 包装清单

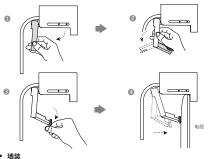


我们推荐使用由Yealink提供或经Yealink认可的配件和线缆,使用未经认可的第三方配件和线 缆可能会导致性能的下降。

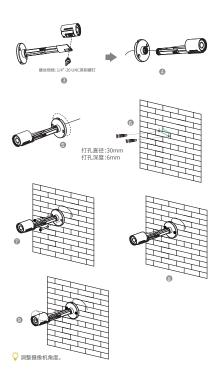
## 安装UVC30 Room

#### 持装

当电视厚度范围为1mm-50mm时,进行以下步骤;







#### • 电视架或三脚架安装

你可以将UVC30 Room安装在自行选购的电视架或三脚架上。



## 指示灯介绍

UVC30 Room指示灯介绍如下:

指示灯状态	说明
灭	UVC30 Room 没有正确连接到mini-PC 上或未处于正常工作状态。
绿灯闪烁	来电中状态。
绿灯常亮	UVC30 Room 处于正常工作状态。
橙灯闪烁	UVC30 Room 固件更新中。
红灯闪烁	UVC30 Room 进入恢复模式,还未固件更新。

6

#### Regulatory Notices

Operating Ambient Temperatures

• Operating temperature: +32 to 104°F (0 to 40°C)

• Relative humidity: 5% to 90%, noncondensing

Storage temperature: -22 to +160°F (-30 to +70°C)
 Warranty

#### Our product

in accordance with the operating instructions and the system environment. We are not faishfur for charage or loss resulting from the use of this product, or for any claim from a their party. We are not faishfur for most characteristic forms are not the product, we are not faishfur for product, and the product of the product, we are not faishfur for financial diamages, lost profits, claims from third parties, etc., arising from the use of this product.

Explanation of the symbols

DC symbol
 is the DC voltage symbol.

WEEE Warning symbol
 To avoid the potential effects on the environment and human health
 as a result of the presence of hazardous substances in electrical and

as a result of the presence of hazardous substances in electrical are electronic equipment, and users of electrical and electronic equipment should understand the meaning of the crossed-out wheeled bin symbol. Do not discose of WEEE as unsorted murricinal waste and have to

collect such WEEE separately.

Restriction of Hazardous Substances Directive (RoHS)
All adapter devices comply with the requirements of the EU RoHS Directive.

Statements of compliance can be obtained by contacting support Bywalink.com

Safety Instructions
Save these instructions. Read these safety instructions before us

A General Requirements

▲ General Requirements
 • Bufore you install and use the device, read the safety instructions conducts and observe the electron during covering.

Consulty and observe the situation during operation.
 During the process of storage, transportation, and operation, please always keep the device dry and clean, avoid collision and crast.
 Please attent on to dismanfile the device by vourself. In case of any

discrepancy, please contact the appointed maintenance center for repair.

• Please refer to the relevant laws and statutes while using the device.
Legal rights of others should be respected as well.

£ Environmental Requirements

 Place the device at a well-ventilated place. Do not expose the device under direct sunlight.

Keep the device dry and free of dusts.
 Do not place the device on or near any inflammable or fire-vulnerable.

object, such as rubber-made materials.

• Keep the device away from any heat source or bare fire, such as a candle or an electric heater.

Operating Requirements
 Do not let a child operate the device without guidance.
 Do not let a child oblay with the device or any accessory in case of

Do not set a chird playing.
 Please use the accessories provided or authorized by the manufacturer.

The power supply of the device shall meet the requirements of the input voltage of the device. Please use the provided surge protection power sould start.

socket only.

Before plugging or unplugging any cable, make sure that your hands are completely dry.

 Do not spill liquid of any kind on the product or use the equipment near water, for example, near a bathsto, washbowl, kitchen sink, wet basement or near a swimming pool.
 During a thunderstorm, stop using the device and disconnect it from th

During a introductorm, stop using the earlies and discontrict is from the
power supply. Unplug the power plug and the Asymmetric Digital
Subscriber Line (ADSL) twisted pair (the radio frequency cable) to avoid
lightning strike.

 If the device is left unused for a rather long time, disconnect it from the power supply and unplug the power plug.

 When there is smoke emitted from the device, or some abnormal noise or small, disconnect the device from the power supply, and unplug the power plug immediately.

Contact the specified maintenance center for repair.
 Do not insert any object into equipment slots that is not part of the product or auxiliary product.

 Before connecting a cable, connect the grounding cable of the device first. Do not disconnect the grounding cable until you disconnect all other cables.
 Cleaning Requirements

Before cleaning the device, disconnect it from the power supply
 Use a piece of soft, dry and anti-static cloth to clean the device.
 Keep the power plug clean and dry.

Keep the power plug clean and dry.
 Troubleshooting
 The unit cannot supply power to device other than Yealink device.

There is a bad connection with the plug.

1. Clean the plug with a dry cloth.

2. Connect it to another wall outlet.

The usage environment is out of operating temperature range.

The casign environment is dut or operating emperature range.

1. Use in the operating temperature range.

The cable between the unit and the Yealink device is connected incorrectly.

1. Connect the cable correctly.

You cannot connect the cable properly.

1. You may have connected a wrong Yealink device.

2. Use the correct power supply.

Some dust, etc., may be in the port.

Clean the port.
Contact your dealer or authorized service facility for any further questions.
FCC Statement

This device complies with part 15 of the FCC Rules. Operation is subject to the following two conditions: (1) this device may not cause harmful interference, and (2) this

device must accept any interference received, including interference that may cause undesired operation. Any Changes or modifications not expressly approved by the party responsible for compliance could void the user's authority to operate the equipment. ICS Statement.

This device complies with Industry Canada's licence-exempt RSSs. Operatic subject to the following two conditions: (1) this device may not cause interference; and

(1) this olevice may not clause interference; and (2) this device must accept any interference, including interference that may cause undesired operation of the device. CAN ICES-3(8) Le Le présent appeal els or conferen sur CNN if officials in Canada applicables aux apparella radio exempts de licence. L'exploitation est autorisée aux deux conditions suiverantes:

(1) l'appareil ne doit pas produire de brouillage; (2) l'utilisateur de l'appareil doit accepter tout brouillage radioélectrique subi, même si le brouillage est auscaptible d'en compromettre le fonctionnement NMB-3/IBI

SONCIONIFERRALIZADO SUPERIOR DE SENTINO DE S

TEALINK (CURUPE) NETWORK TEATHORISTS 0.9.

Stealins(yeas) 1327. Afturn Building, 6th floor, 10772X Ansterdam, The Netherlands YEALINK (USA) NETWORK TECHNOLOGY CO., LTD.

939 Practities Sinet Suite 2300, Pulton, Affanta, GA, 30009, USA Made in China.

## About Yealink Yealink is a global leading provider of enterprise communication and collaboration solutions, offering video conferencing service to

workshide enterprises. Pocusing on research and development, Vealink also insists on invovation and creation. With the outstanding of technical patients of cloud computing, saudo, vide and image processing behaviory, Vealink has built up a parameter collaboration solution or audio and video conferencing by marging its cloud services with a series of endpoints products. As one of the best providers in more than 140 countries and regions including the US, the UK and Australia, Yealink ranks No.1 in the global market share of SIP phones shipments.

#### Technical Supp

Visit Yealink WiKI (http://support.yealink.com/) for the latest firmware, guides, FAQ, Product documents, and more. For better service, we sincerely recommend you to use Yealink Ticketing system (https://licket.yealink.com) to submit all your technical issues.

