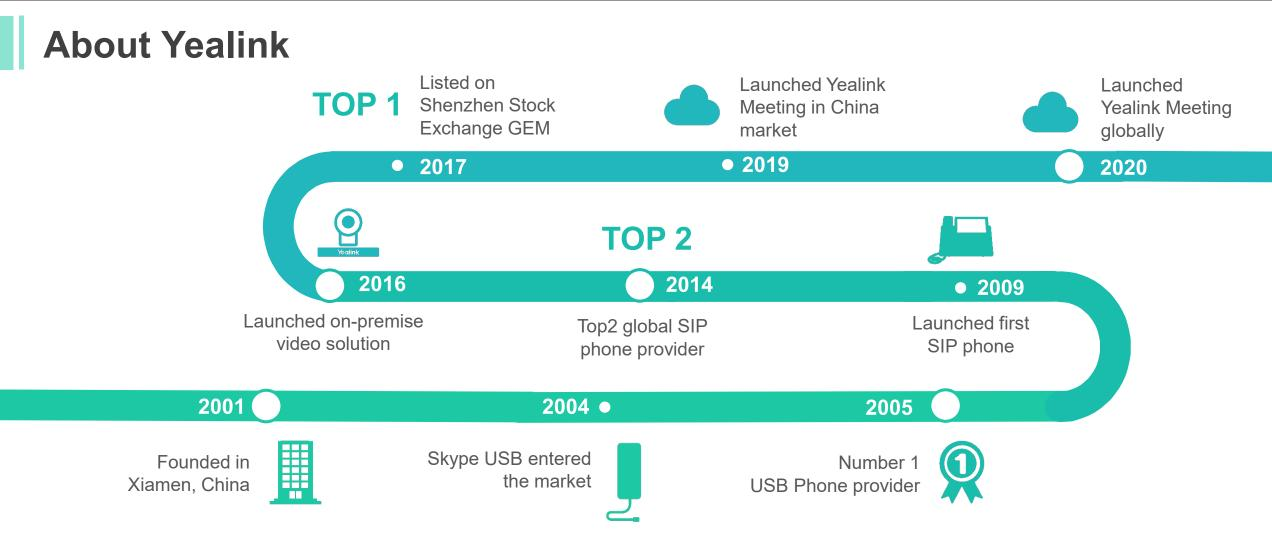




- Introduction to Yealink Meeting
- Yealink Meeting Product Demonstration
- Introduction to the new MeetingEye
- Product Promotion
- Q&A







Yealink Meeting



Full HD, Up to 500 Video Participants, 49 picture display



Join from any device, mobile, PC, Room System



Microsoft Teams Integration





Yealink Meeting Highlights





Technology Driven



Global Architecture

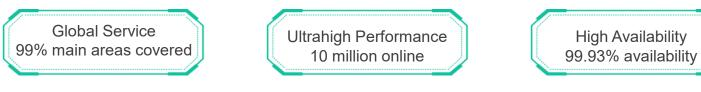
Artificial Intelligence

Security

Compatibility



Connect from Anywhere



Public Cloud, Exclusive Cloud, Security Cloud

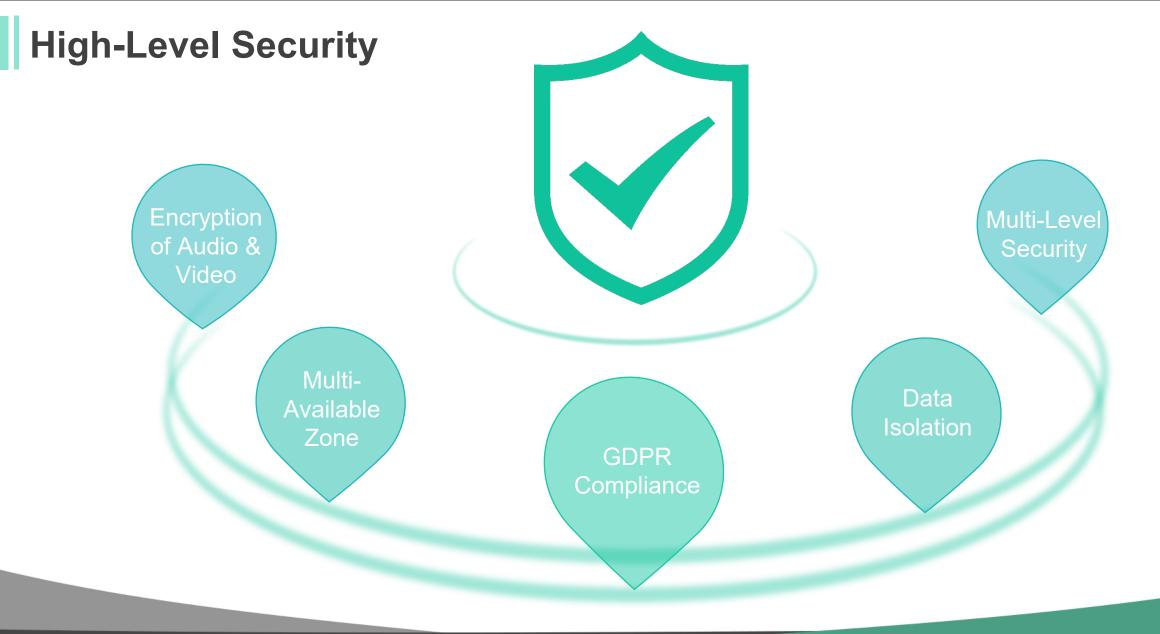




Intelligent Routing, Low Latency

Delay	Before	After
ASIA-NA	260ms	160ms
EUR-ASIA	280ms	180ms
NA-EUR	85ms	85ms







All Meetings are Encrypted & Protected



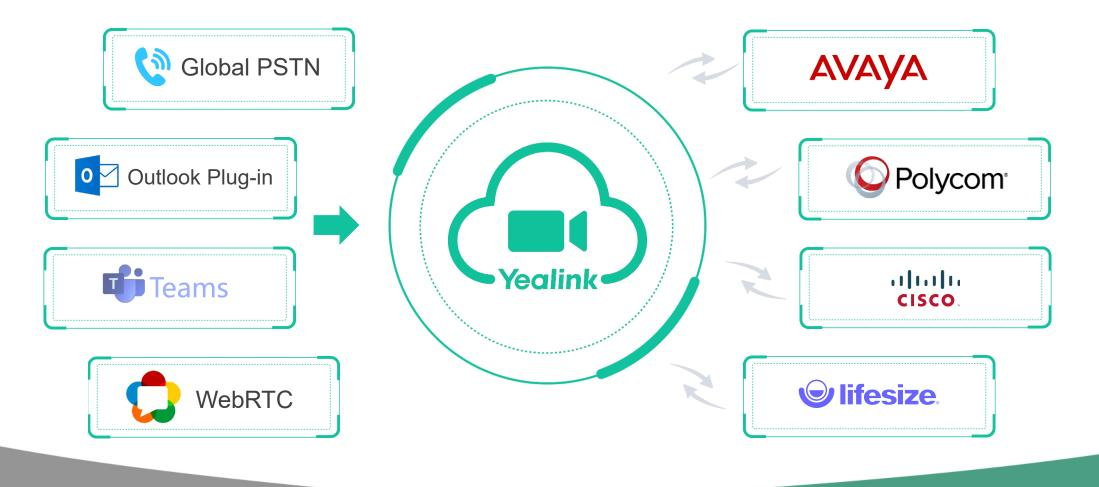
Meetings can be locked any time

P2P Call	Audio and video routed directly between two endpoints, SRTP
Meet Now	Dynamic meeting IDs, random passwords
Scheduled Meeting	Meeting lobby, random passwords
Webinar & Live	View permissions, privilege control, meeting lobby
Recording	Recording sharing protected




Integration and Compatibility

All listed hardware devices can be registered to Yealink Meeting






Artificial Intelligence



Background Blur



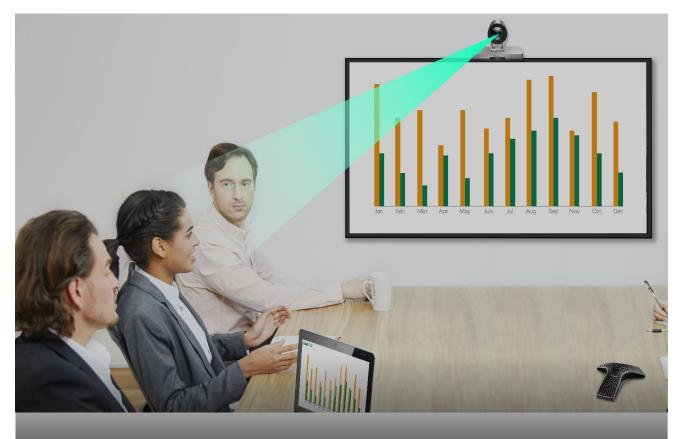
Artificial Intelligence



Auto Framing



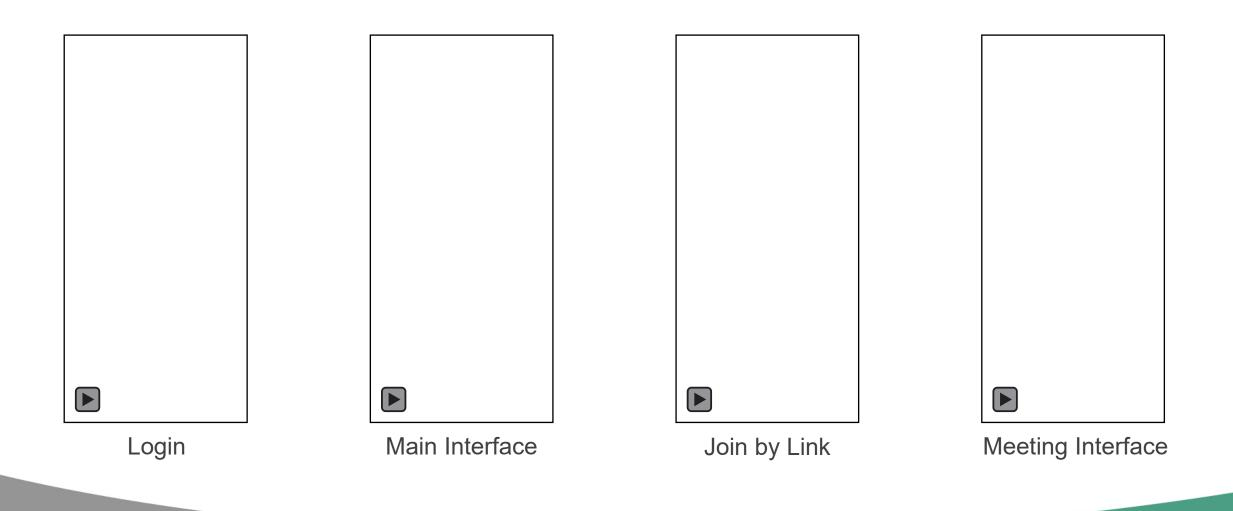
Artificial Intelligence



Speaker Tracking



Smart & Simple Interface





Live Demo

- Setup Trial Account
- Create an Enterprise
- Overview of the Management Portal





Advanced Features

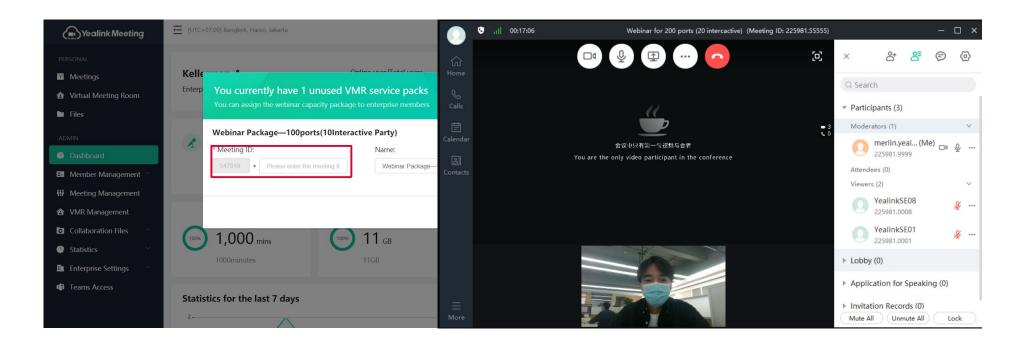
- Webinar
- Live Streaming
- Recording
- Microsoft Teams Integration





Webinar


- Additional License Purchase
- Assign webinar license to user account
- Start the Webinar meeting





Live Streaming

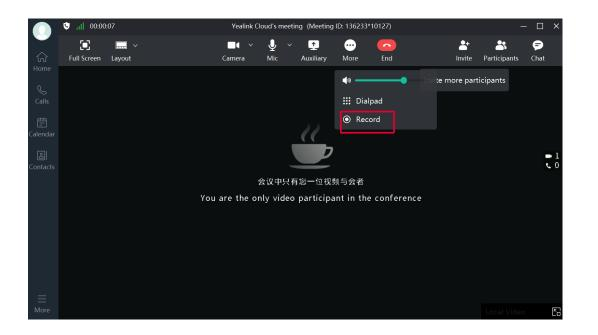
- Enable the live streaming feature at the VMR configuration page
- Start Live streaming via VCD or meeting control webpage
- Share the link or QR code with audience





Meeting Recording

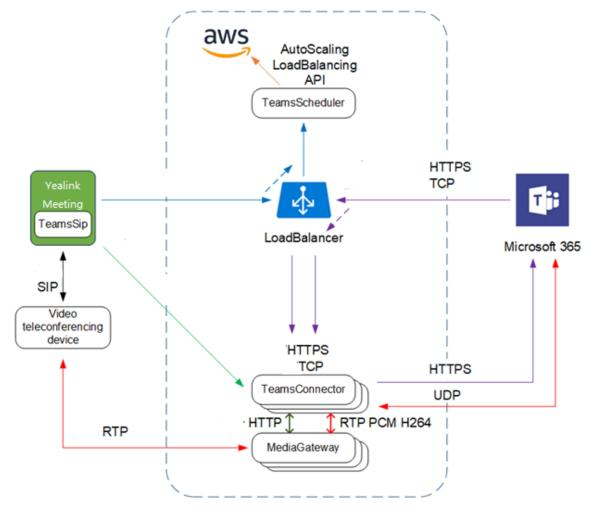
- Configure the Recording template
- Start Recording via VCD or meeting control(Record on cloud)



	Lobby (0) Applying (0	0) Record (0) By joining	; time ~ Search	Q		
Role =	Name	Account	Group *	Internet		Layo
Participants	yuyan	Web入会	1.55	al	12M &	Speek N
						2
						Invit
						Messe
						8
						Roll G
						۲
						Reco
						Reco



Teams Gateway Configuration



Yealink Teams Gateway



Teams Gateway Configuration

1. Open External Access

ш	Microsoft Teams admin	i center
	Meetings Messaging policies Voice Policy packages Analytics & reports	External access External access External access the your have and Stope for Business usen communicate with other users that are outside of your organization. By default, your organizations can communicate with all external domains. If you add blocked domains, all other domains will be allowed but if you add allowed domains, all other domains will be blocked. Learn more
Ċ	Org-wide settings External access Guest access	Uters can communicate with other Skype for Business and Teams users Users can communicate with Skype users On
	Teams settings Teams upgrade Holidays Resource accounts	+ Add a domain V Name Batus

	Meetings	
	Messaging policies	Guest access
	Voice	Guest access Guest access in Teams lets people outside your organization access teams and channels. When you turn on Guest Access, you
	Policy packages	can turn on or off features guest users can or can't use. Make sure to follow the steps in this checklist to set up the prerequilities and so Team owners can add guest users to their teams. Learn more
	Analytics & reports	
۰	Org-wide settings	Allow guest access in Teams On
	External access	
		Calling
	Teams settings	Manage calling specific controls for guest users.
	Teams upgrade	
	Holidays	Make private calls On
	Resource accounts	

2. Gateway permissions



vcs01@yealink7.onmicrosoft.com

Permissions requested Accept for your organization

Yealink-MicrosoftTeams-Gateway teams.ylyun.com

This app would like to:

- Access media streams in a call as an app
- Initiate outgoing 1 to 1 calls from the app
- Initiate outgoing group calls from the app
- Join group calls and meetings as an app
- Join group calls and meetings as a guest
- Read online meeting details
- Read and create online meetings
- ✓ Read all users' full profiles
- Sign in and read user profile

If you accept, this app will get access to the specified resources for all users in your organization. No one else will be prompted to review these permissions.

Accepting these permissions means that you allow this app to use your data as specified in their terms of service and privacy statement. You can change these permissions at https://myapps.microsoft.com. Show details

> Cancel Accept

3. CVI Configurations on PowerShell

	/12555> Grant-CsTeamsVideoInteropServicePolicy -PolicyName BlueJeansServiceProviderEnabled -Global /12555> Get-CsTeamsVideoInteropServicePolicy
Identity	: Global
Description	:
ProviderName	: BlusJeans
Enabled	: True
Identity Description ProviderName Enabled	: Tag:PolycomServiceProviderEnabled : Polycom : True
Identity	: Tag:BlueJeansServiceFroviderEnabled
Description	:
ProviderName	: BlueJeans
Enabled	: True
Identity	: Tag:PexipServiceFroviderEnabled
Description	:
ProviderName	: Perip
Enabled	: True
Identity	: Tag:ServiceProviderDisabled
Description	:
ProviderName	DefaultProvider
Enabled	: False
Identity Description ProviderName Enabled	: Tag:CiscoServiceProviderEnabled : Cisco : True



Teams Gateway Configuration

1. Check service subscription

2. Add tenant ID information

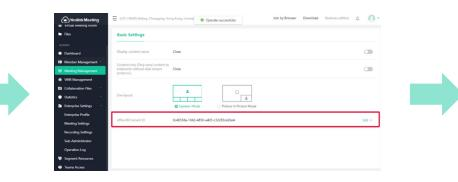
3. Teams Access Configuration

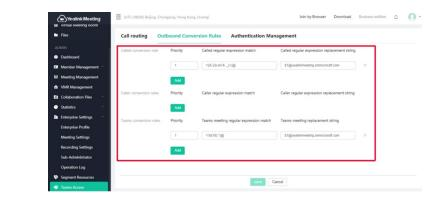


10 ports

Teams Port (?)

A total of 10 port



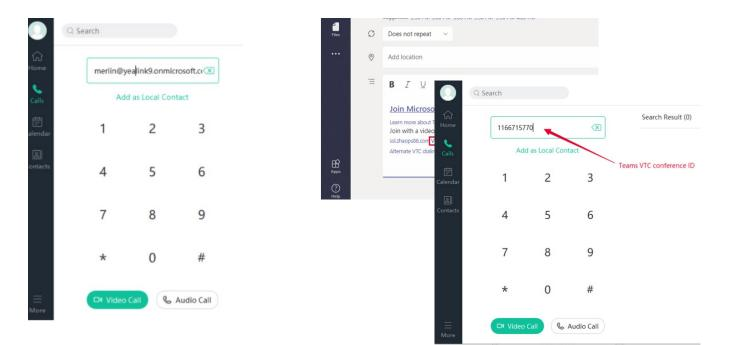




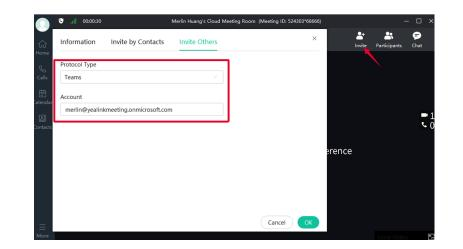
Teams Gateway

1. P2P call

Dial to Teams Meeting by VTC number



3. Invite Teams to Yealink Meeting VMR








MeetingEye Series





MeetingEye Series Upgrades





MeetingEye Series

Remarkable Intelligence for Immersive Meeting Experience



MeetingEye 400 for Small Room

- ✓ 4K Video & Content
- ✓ 133° FOV, 20MP Lens, 1-inch SONY CMOS
- ✓ AI Intelligent Framing & Tracking
- ✓ Premium full-duplex technology
- ✓ Automatic Lens Cap



MeetingEye 600 for Medium Room

- ✓ 4K Video & Content
- ✓ Bi-Camera, 20MP Lens, 10X Zoom
- ✓ AI Intelligent Framing & Tracking
- ✓ Built-in 8 MEMS microphone arrays & 2 Speakers
- ✓ Automatic Lens Cap



Why MeetingEye – Upgraded Camera



Same CMOS as Sony RX100M7

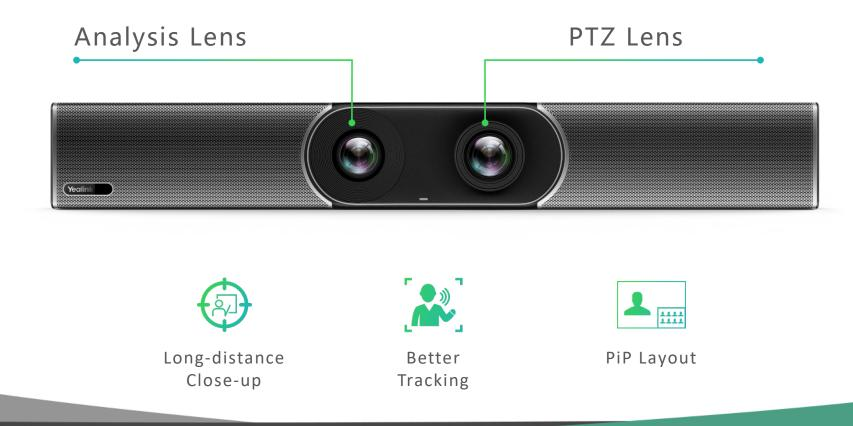
- 1-inch BSI+Stacked CMOS
- Dynamic range: 58dB





Why MeetingEye – Upgraded Camera

Dual Camera on MeetingEye 600 for Medium Room





Why MeetingEye – Upgraded Camera

20MP with 4x/10x Zoom, Captures All Details





2MP, after 4x zooming in



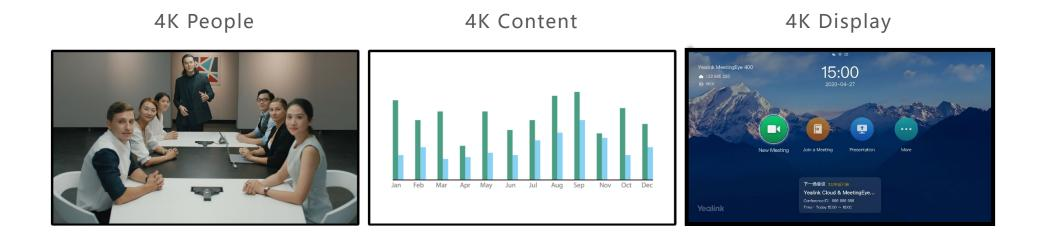
8MP, after 4x zooming in



20MP, after 4x zooming in



Why MeetingEye – Upgraded Camera



4Kp30 from 2Mbps (H.265), but 4Mbps is recommend

4K and 60fps(1080p) are off by default due to the high bandwidth consumption



Why MeetingEye – Advanced AI Tech

AI Framing Technology





Face Detection

Human

Detection



Auto Framing



Direction of Arrival



Speaker Tracking



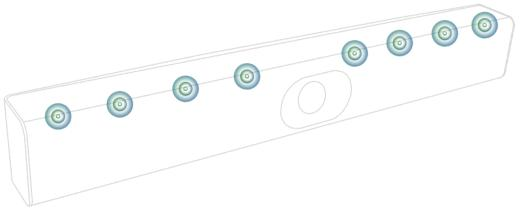
Why MeetingEye – Advanced AI Tech

- Automatically adjust & frame all participants when new participants join in.
- Change to close-up while speaking





Why MeetingEye – Quality Audio

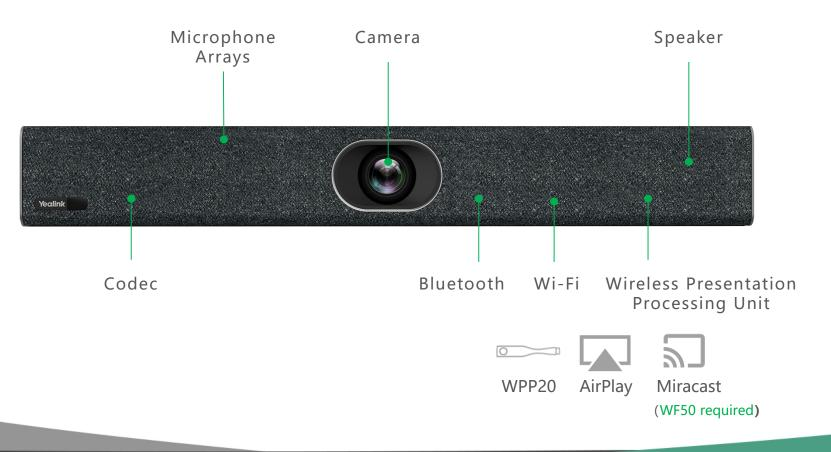


- **8 MEMS** microphone array, Stronger anti-noise and anti-reverb capabilities
- Smart array technology for true fullduplex calls



Why MeetingEye – Easy Deployment

All-in-one Design





Why MeetingEye – Easy Deployment

3 Cables for Simple Deployment

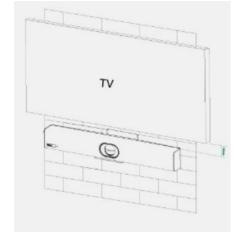




Why MeetingEye – Easy Deployment

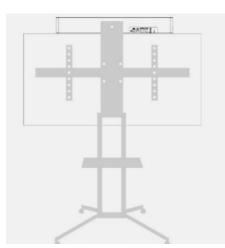
3 Ways to Install and Deploy





Place on surface (Provide 2 silicone pads for fixing) Wall Mount (Standard)

TV Mount (Optional)





Why MeetingEye – Reliable Protection

Automatic Lens Cap





Pricing Model—Basic Service

ltem	Free	Standard	Business
For	Personal	SME	ME,MLE
Price (exclude import and local Tax)	0	AUD\$16.00 / host / month	AUD\$22.00 / host / month
	5	Minimum of 1 host	Minimum of 5 hosts
Max participants	100	100	300 (upgrade to 500 available)
	40-minute limit per meeting	Unlimited meetings and duration	All Standard features
Features	Instant or scheduled meetings	Reports and Statistics	Single sign-on*
	Chat	1GB of Cloud recording	1TB of Cloud recording
	Outlook plug-ins	Rest API	Company branding and customization*
Feature Comparison			
Instant or scheduled meetings	V	V	V
Unlimited meetings	V	√	٧
Mac, Windows, iOS and Android	V	V	V
Join by browser	V	V	√
Resolution	1080P	1080P	1080P
Chat	√	ν	V
Outlook plug-ins	٧	ν	V
Cloud recordings		1GB of cloud recording (upgrade available)-	1TB of cloud recording
			(upgrade available)
H.323/SIP Room Connector option		\checkmark	\checkmark
Custom VMR ID		√	٧
Microsoft Teams compatibility		√	٧
Join from PSTN		√	√
Single sign-on (2020 H2) *			٧
Company branding and customization (2020 H2)			V
Exclusive domain name (2020 H2) *			V



Pricing Model—Basic + Add-on Service

Model	Description	Unit	List Price
Yealink Meeting User-Standard Year Services	 Host up to 100 participants Unlimited duration limit 1GB of MP4 cloud recording Custom Personal Meeting ID Staring at 1 host 	/Host/Year,	AUD\$160
Yealink Meeting User-Business Year Services	 Host up to 300 participants Unlimited duration limit 1TB of MP4 cloud recording Custom Personal Meeting ID Single sign-on Company branding Privatized domain Minimum of 5 hosts 	/Host/Year,	AUD\$220



Pricing Model—Basic + Add-on Service

Model	Description	Unit	List Price
Yealink Meeting YC- Connector Year Services	 Dedicated to a standard H.323/SIP endpoint In order to purchase a Connector ,at least have one licensed user 	Port/Year	AUD\$579
Yealink Meeting YC-RTMP-10000 Services	 Based on the cumulative time of all viewers, starting at 10,000 mins Perpetual 10,000 mins as 1 package 	10000 mins	AUD\$44
-	 Extra Cloud Recording Storage, starting at 100G Perpetual 100G as 1 package 	100 GB	AUD\$44
Yealink Meeting YC-Webinar-500 Year Services	 • 500 ports as 1 package • Up to 100 interactive video participants and up to 400 view-only attendees or up to 500 view-only attendees • Supports switching between the roles of interactors and viewers 	/Year	AUD\$3478
Yealink Meeting YC-Webinar-1000 Year Services	 1000 ports as 1 package Up to 100 interactive video participants and up to 900 view-only attendees or up to 900 view-only attendees Supports switching between the roles of interactors and viewers 	/Year	AUD\$6086
Yealink Meeting YC- Teams Connector Year Services	Allows participants to join the Yealink Cloud Meeting or point-to- point calling via Teams terminal	/Year	AUD\$464



Promotion (SIP Phone Channel)

Yealink Meeting Cloud Promotion

- Available to all SIP Phone channel partners
- Total phone sales will be calculated by the sales history at the end of each month
- Promotion includes sales of all SIP Phone models
- The FREE HOST licenses can be used internally by the reseller or can be on sold by the reseller (Total value of \$110 per half year/per host; Free host quantity is limited to a maximum of 6 per month/per reseller)

Target: Sales/Month (QTY of Phone)	FREE Host Quantity (Business/Half Year)
10	1
20	3
30	6

Program valid from Sep 1, 2020 through Dec 31, 2020



Product Promotion

Benefits for Yealink Customer

Free Trial 30 DAYS! (worth AUD\$16 per host)

Benefits for Purchasing

Other Benefits for Register and Connection

Free to connect with MS Teams (save AUD\$464/per year/per port) and other H323 video conference solution (worth AUD\$579/per year/per port) for seamless and convenient meeting all in 2020

Program valid from Now through Dec 31, 2020

T&C APPLY



